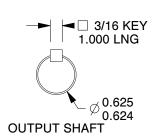
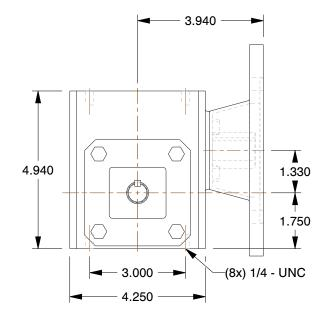
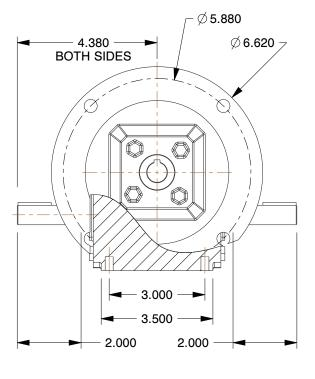


Speed Reducer Type	C-Face	Max. Output Torque (in-lb)	233
Shaft Orientaion	Right Angle	Overhung Load (lb.)	275
NEMA/IEC Frame	56C	Nominal Output RPM	58
Standards	AGMA	Number of Stages	1
Seal Type	Double Lip	Max. Input HP	0.3
Rotation	Forward/Reversible	Nominal Ratio	30:1
Duty	Standard	Input RPM	1750







NOTES:

- 1. BEARINGS: Ball 2. GEAR TYPE: Worm
- 3. FINISH: Powdered Epoxy Paint
- 4. HOUSING MATERIAL: Cast Iron
- 5. WORM GEAR MATERIAL: Bronze6. PINION MATERIAL: Hardened Steel
- 7. OUTPUT/SHAFT TYPE: DoubleSolid
- 8. LUBRICATION: Klubersynth UH1 6-647
- 9. GEAR MATERIAL: Hardened and Ground Steel
- 10. MOUNTING: Any Position Except Input Motor Shaft Up
- 11. OUTPUT TORQUE (in.-lb.)
 - @ 1/4 HP 195 @ 1/3 HP 233



100 Grainger Parkway, Lake Forest, Illinois 60045-5201 1-(800) GRAINGER, 1-(800) 472-4643, (847) 535-1000 www.grainger.com This file and any associated information and specifications are provided for reference and evaluation purposes only, and is subject to change without notice. Grainger makes no representations, warranties or guarantees as to the appropriateness, accuracy, completeness, or suitability for any purpose, of the file, information or specifications.

You are solely responsible for the use of the file, information or specifications.

This drawing is the property of GRAINGER. It contains confidential, proprietary information that is GRAINGER property. Do not disclose to or duplicate for others except as authorized by GRAINGER.

SCALE 0.33

 COMPONENT
 Speed Reducer

 4Z003
 INCH

 Speed Reducer, C-Face, 56C, 30:1
 1 of 1