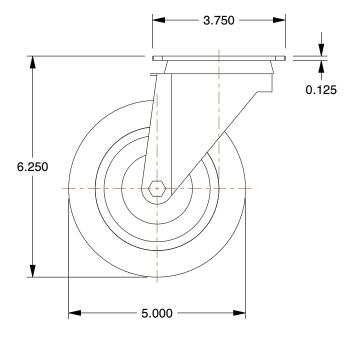
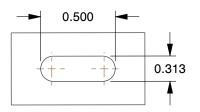
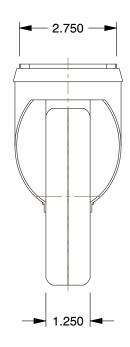


## 3.000 1.750 - 2.625 →



## MOUNTING HOLE DETAILS





## NOTES:

1. CASTER SUB-TYPE: Swivel

2. CASTER LOAD RATING RANGE: Light-Duty

3. LOAD RATING: 250 lb.

4. CASTER WHEEL MATERIAL: Polyurethane

5. CASTER CORE MATERIAL : Polyolefin

6. WHEEL COLOR: Blue

7. CASTER PLATE HOLE PATTERN : C

8. CASTER WHEEL BEARINGS : Ball

9. CASTER WHEEL SHAPE: Standard

10. CASTER FRAME MATERIAL: Steel

11. CASTER RACEWAY: Double Ball

12. FRAME FINISH: Zinc Plated



100 Grainger Parkway, Lake Forest, Illinois 60045-5201 1-(800) GRAINGER, 1-(800) 472-4643, (847) 535-1000 www.grainger.com

This file and any associated information and specifications are provided for reference and evaluation purposes only, and is subject to change without notice. Grainger makes no representations, warranties or guarantees as to the appropriateness, accuracy, completeness, or suitability for any purpose, of the file, information or specifications. You are solely responsible for the use of the file. information or specifications.

This drawing is the property of GRAINGER. It contains confidential, proprietary information that is GRAINGER property. Do not disclose to or duplicate for others except as authorized by GRAINGER.

SCALE

0.37

COMPONENT

Plate Caster

1G097

Swvl Plate Castr, Polyurthan, 5 in, 250 lb.

INCH SHEET

UNIT

1 of 1