Dayton Upright Sump Pumps

PUMPS technical data sheet

Upright sump pumps are different from submersible sump pumps because the motor driving the pump is not submerged. The motor is separated from the pump by a vertical drive shaft that separates the motor from the pump and fluid. This separation allows for continuous duty operation and compatibility with a wider variety of fluids being pumped.

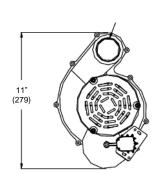


5URJ1 ¹/₃ HP, Stainless Steel Upright Sump Pump

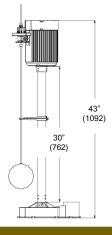
HP	1/3		
Voltage	115V		
Phase	Single		
Frequency	60 Hz		
Run Amps	7A		
RPM	1725		
Motor Type	PSC		
Motor Enclosure	TEFC		

Overload Protection	Automatic		
Motor Shaft Material	Zinc Plated Steel		
Motor Housing Material	Aluminum		
Motor Duty	Continuous		
Motor End Bearing	Sleeve		
Pump End Bearing	Sleeve		
Lubrication	Permanently Lubricated		
Discharge	1-1/2 Inch FNPT		
Volute Material	Stainless Steel		
Base Material	Stainless Steel		
Impeller Type	Open Vortex		
Impeller Material	Stainless Steel		
Wetted Hardware Material	Stainless Steel		
Driveshaft Material	Stainless Steel		
Column Material	Stainless Steel		
Operation	Automatic		
Power Cord	16/3 SJT, 8' (2.4m), NEMA 5-15P 120V Plug		
Max. Solids Handling	7/16"(11mm)		
Max. Water Temperature	200°F (93°C)		
Designed Fluid Environment	Water / Wastewater		
Switch Type	Vertical		
Switch Pumping Range	7" Adjustable		
Float Material	Stainless Steel		
Float Rod Material	Stainless Steel		

Dayton



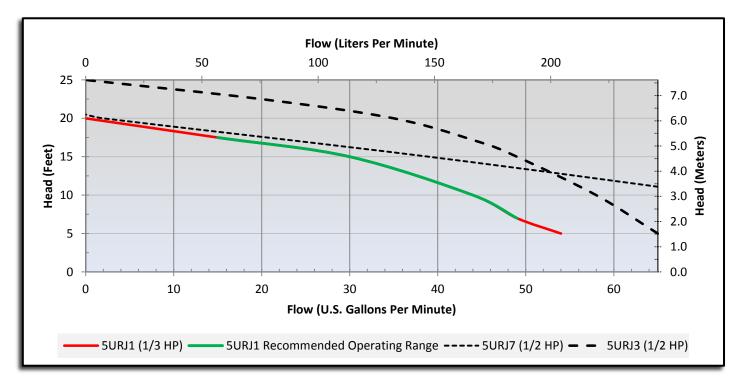
Outline Dimensions



Performance Data

Head	Feet	5	10	15	20
	Meters	1.5	3.0	4.6	6.1
Flow Rate	GPM	54	44	30	0
	LPM	204	167	114	0

Performance Chart



WARNING: Use only with nonflammable liquids compatible with pump component materials and in nonflammable/non-explosive atmospheres.

Call or visit your local branch or go to **grainger.com/dayton** for complete product line information



Find it at Grainger.

© 2013 W.W. Grainger, Inc.