# **Dayton Utility Pumps**

**PUMPS** technical data sheet



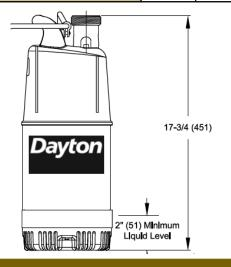
Submersible Utility / Dewatering pumps are designed for fluid transfer or dewatering applications. These pumps are typically used for temporary rain water removal and are designed to operate continuously. Utility pumps typically do not have automatic float switches, but do have broader head and flow ranges to accommodate higher performance requirements of dewatering applications.



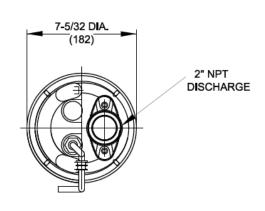
## 4LA45 7/10 HP, Stainless Steel Submersible Dewatering Pump

HP	7/10		
Voltage	120V		
Phase	Single		
Frequency	60 Hz		
Run Amps	8A		
Start Amps	17.3A		
RPM	3450		
Motor Type	Capacitor Start /		
	Capacitor Run		

	·			
Overload Protection	Internal Thermal Overload			
Motor Shaft Material	420 Stainless Steel			
Motor Housing Material	304 Stainless Steel and Composite			
Motor Duty	Continuous			
Motor End Bearing	Single Row Ball			
Pump End Bearing	Single Row Ball			
Lubrication	Oil Lubricated			
Discharge	2 Inch MNPT Flanged			
Volute Material	Polyurethane			
Base Material	Rubberized Urethane			
Impeller Type	Open Vortex			
Impeller Material	Polyurethane			
Hardware Material	300 Series Stainless Steel			
O-rings	Buna-N			
Seal Type	Dual Mechanical			
Seal Materials	Silicon Carbide/Silicon Carbide/Buna-N			
Operation	Manual Operation			
Power Cord	14/3 SJTOW, 50' (15.2m), NEMA 5-15P 120V Plug			
Max. Solids Handling	1/4" (6.4mm) spherical			
Max. Water Temperature	104°F (40°C)			
Designed Fluid Environment	Water / Wastewater			



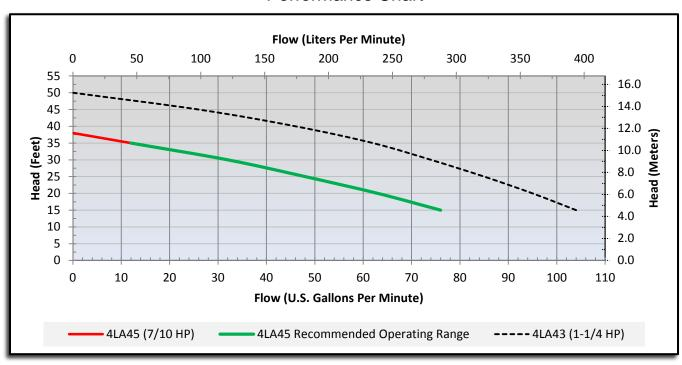
### **Outline Dimensions**



#### Performance Data

Head	Feet	15	20	25	30	35	38
	Meters	4.6	6.1	7.6	9.1	10.7	11.6
Flow Rate	GPM	76	63	48	32	12	0
	LPM	288	238	182	121	45	0

#### Performance Chart



WARNING: Use only with nonflammable liquids compatible with pump component materials and in nonflammable/non-explosive atmospheres.

