Dayton Sewage Pumps

PUMPS technical data sheet



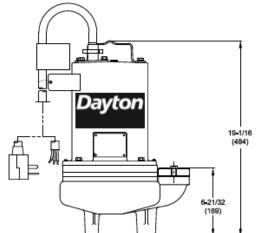
Submersible Sewage pumps are designed to remove sewage wastewater from a residential home or commercial office. These pumps are designed to pass the typical suspended solids associated with sewage wastewater. Sewage pumps typically operate intermittently and automatically with a float switch and can accommodate solids up to 2" in diameter.



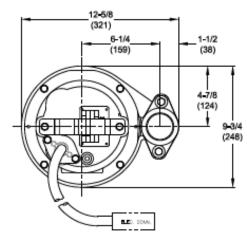
4HU89 2 HP, Cast Iron Submersible Sewage Pump

HP	2				
Voltage	480V				
Phase	3				
Frequency	60 Hz				
Run Amps	6A				
Start Amps	16.8A				
RPM	3450				
Motor Type	3phase Hermetically Sealed/Oil Filled				

Overload Protection	None - Requires Control Panel			
Motor Shaft Material	Stainless Steel			
Motor Housing Material	Cast Iron			
Motor Duty	Continuous			
Motor End Bearing	Single Row Ball			
Pump End Bearing	Single Row Ball			
Lubrication	Oil Lubricated			
Discharge	2 Inch Flanged, Vertical			
Volute Material	Cast Iron			
Base Material	Cast Iron			
Impeller Type	Open Vortex			
Impeller Material	Cast Iron			
Hardware Material	Stainless Steel			
O-rings	Buna-N			
Seal Type	Single Mechanical			
Seal Materials	Silicon Carbide/Silicon Carbide/Buna N			
Operation	Manual Operation			
Power Cord	14/4 SOW, 20' (6.1m), Stripped Leads			
Max. Solids Handling	2" (51mm) spherical			
Max. Water Temperature	104°F (40°C)			
Designed Fluid Environment	Water / Sewage Wastewater			



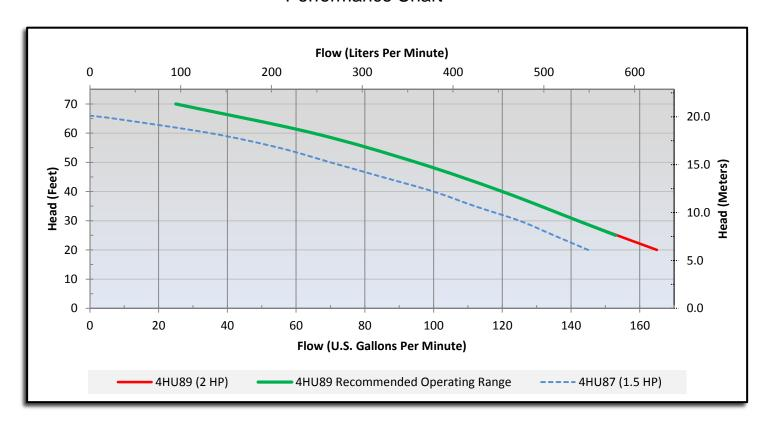
Outline Dimensions



Performance Data

Head	Feet	20	30	40	50	60	70
	Meters	6.1	9.1	12.2	15.2	18.3	21.3
Flow Rate	GPM	165	142	120	95	65	25
	LPM	625	538	454	360	246	95

Performance Chart



WARNING: Use only with nonflammable liquids compatible with pump component materials and in nonflammable/nonexplosive atmospheres.

