Dayton Submersible Effluent Pumps





Submersible Effluent Pumps are designed for wastewater transfer or removal. These pumps remove pretreated liquid waste discharge from an onsite sewage treatment system such as a septic tank. Effluent pumps typically operate intermittently and automatically with a float switch and can accommodate solids up to 3/4" in diameter.

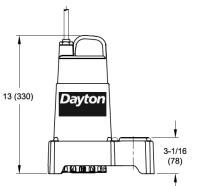


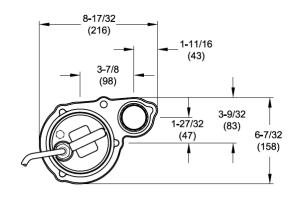
4HU71 ½ HP, Cast Iron Submersible Effluent Pump

HP	1/2			
Voltage	120V			
Phase	Single			
Frequency	60 Hz			
Run Amps	9.4A			
Start Amps	18.8A			
RPM	3450			
Motor Type	PSC Oil-filled with Class B insulation			

Overload Protection	Internal Thermal Overload			
Motor Shaft Material	Stainless Steel			
Motor Housing Material	Cast Iron			
Motor Duty	Continuous			
Motor End Bearing	Single Row Ball			
Pump End Bearing	Single Row Ball			
Lubrication	Oil Lubricated			
Discharge	1-1/2 Inch FNPT, Vertical			
Volute Material	Cast Iron			
Base Material	Thermoplastic			
Impeller Type	Open Vortex			
Impeller Material	Cast Iron			
Hardware Material	Stainless Steel			
O-rings	Buna-N			
Seal Type	Single Mechanical			
Seal Materials	Silicon Carbide/Silicon Carbide/Buna N			
Operation	Manual Operation			
Power Cord	14/3 SJTOW, 20' (6.1m), NEMA 5-15P 120V Plug			
Max. Solids Handling	3/4" (1.9cm) spherical			
Max. Water Temperature	104°F (40°C)			
Designed Fluid Environment	Water / Wastewater / Effluent			



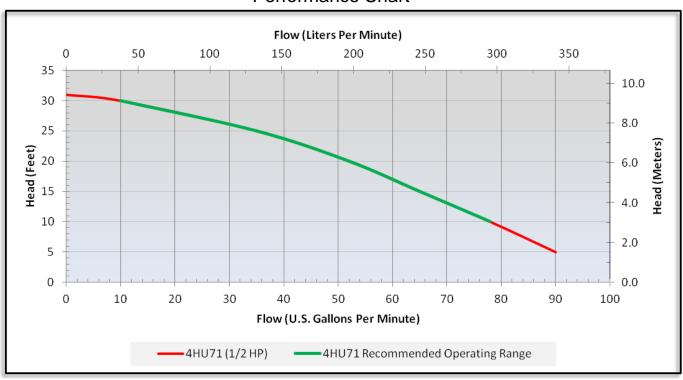




Performance Data

Head	Feet	5	10	15	20	25	30	31
	Meters	1.5	3.1	4.6	6.1	7.6	9.1	9.5
Flow Rate	GPM	90	78	65	52	35	10	0
	LPM	341	295	246	197	132	38	0

Performance Chart



WARNING: Use only with nonflammable liquids compatible with pump component materials and in nonflammable/non-explosive atmospheres.

