Dayton Submersible Effluent Pumps





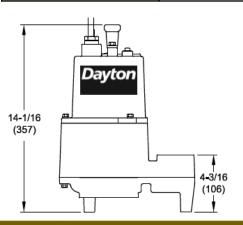
Submersible Effluent Pumps are designed for wastewater transfer or removal. These pumps remove pretreated liquid waste discharge from an onsite sewage treatment system such as a septic tank. Effluent pumps typically operate intermittently and automatically with a float switch and can accommodate solids up to 3/4" in diameter.



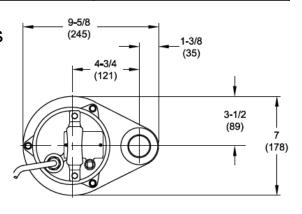
4HU70 ½ HP, Cast Iron Submersible Effluent Pump

HP	1/2				
Voltage	120V				
Phase	Single				
Frequency	60 Hz				
Run Amps	6.4A				
Start Amps	19.6A				
RPM	3450				
Motor Type	PSC Oil-filled with Class B insulation				

Overload Protection	Internal Thermal Overload				
Motor Shaft Material	Stainless Steel				
Motor Housing Material	Cast Iron				
Motor Duty	Continuous				
Motor End Bearing	Single Row Ball				
Pump End Bearing	Single Row Ball				
Lubrication	Oil Lubricated				
Discharge	2 Inch FNPT, Vertical				
Volute Material	Cast Iron				
Base Material	Cast Iron				
Impeller Type	Open Vortex				
Impeller Material	Cast Iron				
Hardware Material	Stainless Steel				
O-rings	Buna-N				
Seal Type	Single Mechanical				
Seal Materials	Silicon Carbide/Silicon Carbide/Buna N				
Operation	Manual Operation				
Power Cord	14/3 SJTOW, 20' (6.1m), NEMA 5-15P 120V Plug				
Max. Solids Handling	3/4" (1.9cm) spherical				
Max. Water Temperature	77°F (25°C)				
Designed Fluid Environment	Water / Wastewater / Effluent				



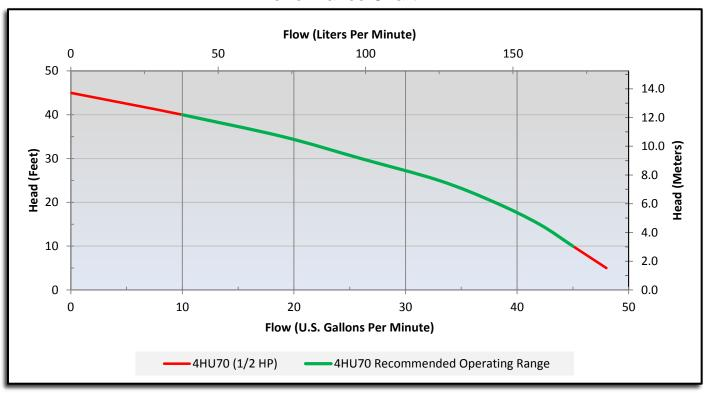
Outline Dimensions



Performance Data

Head	Feet	5	10	15	20	25	30	35	40	45
	Meters	1.5	3.1	4.6	6.1	7.6	9.1	10.7	12.2	13.7
Flow Rate	GPM	48	45	42	38	33	26	19	10	0
	LPM	182	170	159	144	125	98	72	38	0

Performance Chart



WARNING: Use only with nonflammable liquids compatible with pump component materials and in nonflammable/non-explosive atmospheres.

