Dayton Sump Pumps

PUMPS technical data sheet



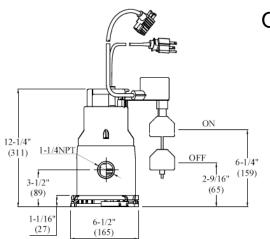
Dayton Sump Pumps are designed to handle water that will not drain by gravity. These pumps can be located in foundation drains in homes or buildings, parking lots, rainfall pooling in low land areas, manholes, retention ponds and truck docks.



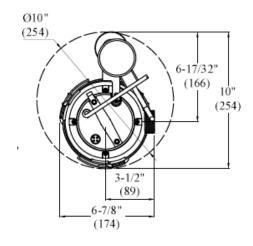
3YU73 ½ HP, Stainless Steel Submersible Sump Pump

HP	1/2			
Voltage	115V			
Phase	Single			
Frequency	60 Hz			
Run Amps	2.9A			
RPM	3450			
Motor Type	PSC			

	Γ			
Overload Protection	Internal Thermal Overload			
Motor Shaft Material	Stainless Steel			
Motor Housing Material	Stainless Steel			
Motor Duty	Continuous			
Motor End Bearing	Single Row Ball			
Pump End Bearing	Single Row Ball			
Lubrication	Permanently Lubricated			
Discharge	1-1/4 Inch MNPT, Vertical			
Volute Material	Stainless Steel			
Base Material	Polypropylene			
Impeller Type	Open Vortex			
Impeller Material	Polyamide			
Hardware Material	Stainless Steel			
O-rings	Buna-N			
Seal Type	Single Mechanical			
Seal Materials	Carbon/Ceramic/Buna-N			
Operation	Automatic / Vertical Switch			
Power Cord	18/3 SJTOW, 10' (3m), NEMA 5-15P 120V Plug			
Max. Solids Handling	1/4" (6.4mm) spherical			
Max. Water Temperature	140°F (60°C)			
Designed Fluid Environment	Water / Wastewater			
Switch Type	Vertical PVC Snap Action			
Switch Cord	10' (3m) SJTOW Power Cord			
Switch Plug	NEMA 5-15P Piggyback Plug			
Switch Max. Run Amps	10A			
Switch Max. Start Amps	60A			
Switch Pumping Range	On at 6.25" (159mm) Off at 2.6" (65cm)			



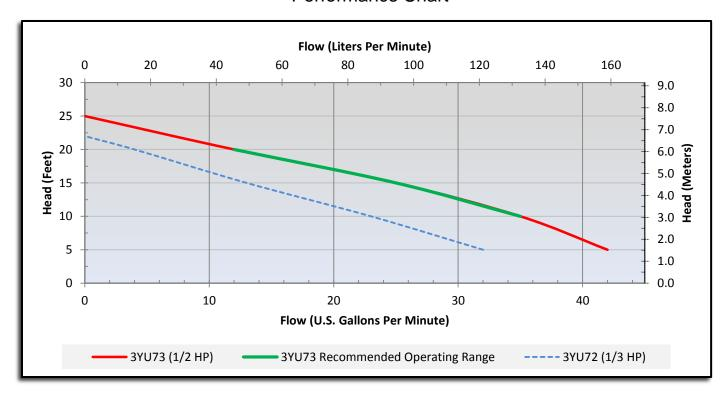
Outline Dimensions



Performance Data

Head	Feet	5	10	15	20	25
	Meters	1.5	3.1	4.6	6.1	7.6
Flow Rate	GPM	42	35	25	12	0
	LPM	159	132	95	45	0

Performance Chart



WARNING: Use only with nonflammable liquids compatible with pump component materials and in nonflammable/non-explosive atmospheres.

