Dayton Sewage Pumps

PUMPS technical data sheet



Submersible Sewage pumps are designed to remove sewage wastewater from a residential home or commercial office. These pumps are designed to pass the typical suspended solids associated with sewage wastewater. Sewage pumps typically operate intermittently and automatically with a float switch and can accommodate solids up to 2" in diameter.

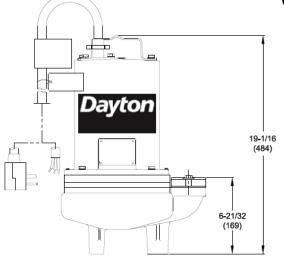


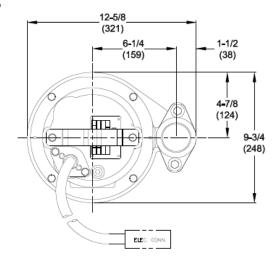
3BB93 1 HP, Cast Iron Submersible Sewage Pump

HP	1			
Voltage	240/480V			
Phase	3			
Frequency	60 Hz			
Run Amps	7.5/3.7A			
Start Amps	18.4A			

RPM	3450			
Motor Type	3-phase Oil-filled with			
motor type	Class B insulation			
Overload Protection	None - Requires Control Panel			
Motor Shaft Material	Stainless Steel			
Motor Housing Material	Cast Iron			
Motor Duty	Continuous			
Motor End Bearing	Single Row Ball			
Pump End Bearing	Single Row Ball			
Lubrication	Oil Lubricated			
Discharge	2 Inch FNPT, Vertical			
Volute Material	Cast Iron			
Base Material	Cast Iron			
Impeller Type	Open Vortex			
Impeller Material	Cast Iron			
Hardware Material	Stainless Steel			
O-rings	Buna-N			
Seal Type	Single Mechanical			
Seal Materials	Silicon Carbide/Silicon			
Geal Waterials	Carbide/Buna N			
Operation	Manual Operation			
Power Cord	14/4 SOOW, 20' (6.1m),			
T CWC T COIG	Stripped Leads			
Max. Solids Handling	2" (51mm) spherical			
Max. Water Temperature	104°F (40°C)			
Designed Fluid Environment	Water / Sewage Wastewater			

Outline Dimensions

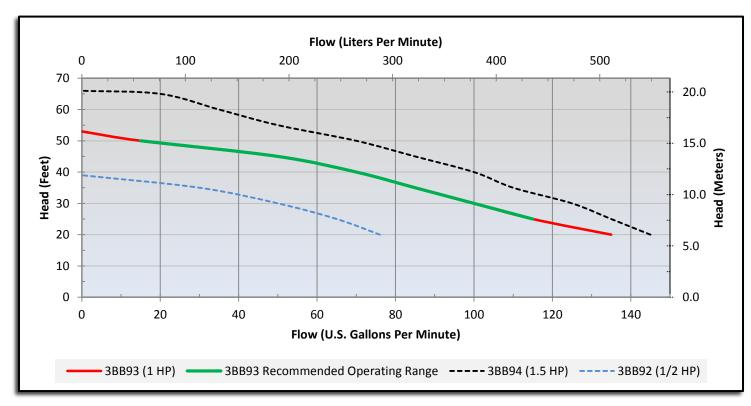




Performance Data

Head	Feet	20	25	30	35	40	45	50	53
	Meters	6.1	7.6	9.1	10.7	12.2	13.7	15.2	16.2
Flow Rate	GPM	135	115	100	85	70	50	15	0
	LPM	511	435	379	322	265	189	57	0

Performance Chart



WARNING: Use only with nonflammable liquids compatible with pump component materials and in nonflammable/nonexplosive atmospheres.

