Dayton Sump Pumps

PUMPS technical data sheet



Dayton Sump Pumps are designed to handle water that will not drain by gravity. These pumps can be located in foundation drains in homes or buildings, parking lots, rainfall pooling in low land areas, manholes, retention ponds and truck docks.

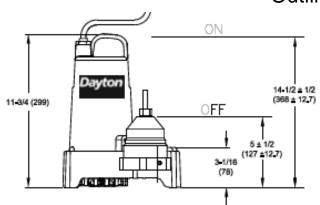


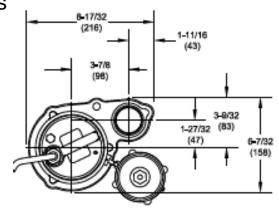
3BB78 ¹/₃ HP, Cast Iron Submersible Sump Pump

HP	1/3			
Voltage	120V			
Phase	Single			
Frequency	60 Hz			
Run Amps	6.8A			
RPM	3450			
Motor Type	PSC Oil-filled with Class B insulation			

Overload Protection	Internal Thermal Overload			
Motor Shaft Material	Stainless Steel			
Motor Housing Material	Cast Iron			
Motor Duty	Continuous			
Motor End Bearing	Single Row Ball			
Pump End Bearing	Single Row Ball			
Lubrication	Oil Lubricated			
Discharge	1-1/2 Inch FNPT, Vertical			
Volute Material	Cast Iron			
Base Material	Cast Iron			
Impeller Type	Open Vortex			
Impeller Material	Cast Iron			
Hardware Material	Stainless Steel			
O-rings	Buna-N			
Seal Type	Single Mechanical			
Seal Materials	Silicon Carbide/Silicon			
Geal Materials	Carbide/Buna-N			
Operation	Automatic / Diaphragm			
Power Cord	14/3 SJTOW, 15' (4.6m),			
7 GWEI GOIG	NEMA 5-15P 120V Plug			
Max. Solids Handling	½" (13mm) spherical			
Max. Water Temperature	140°F (60°C)			
Designed Fluid Environment	Water / Wastewater			
Switch Type	Diaphragm			
Switch Cord	15' (4.6m) SJOW Power Cord			
Switch Plug	NEMA 5-15P Piggyback Plug			
Switch Max. Run Amps	13.8A			
Switch Max. Start Amps	60A			
Switch Bumping Bangs	On at 14.5" (368mm)			
Switch Pumping Range	Off at 5" (127mm) ^			

Outline Dimensions

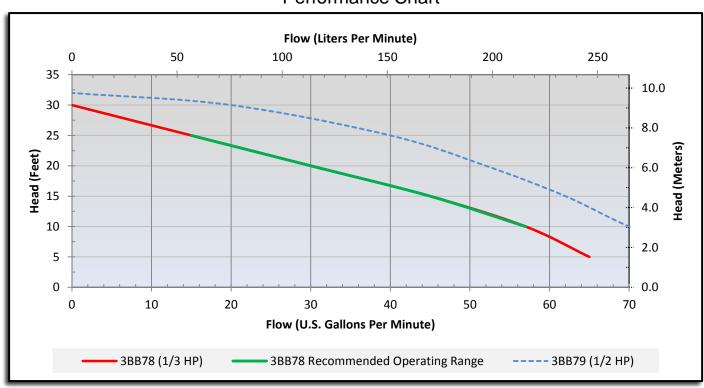




Performance Data

Head	Feet	5	10	15	20	25	30
	Meters	1.5	3.1	4.6	6.1	7.6	9.1
Flow Rate	GPM	65	57	45	30	15	0
	LPM	246	216	170	114	57	0

Performance Chart



WARNING: Use only with nonflammable liquids compatible with pump component materials and in nonflammable/non-explosive atmospheres.

