

Tamper-Resistant Ground Fault Circuit Interrupter

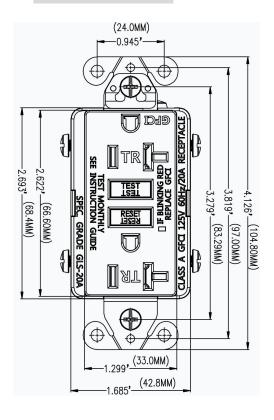
1.Basic info

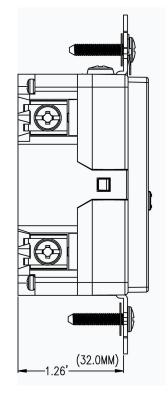


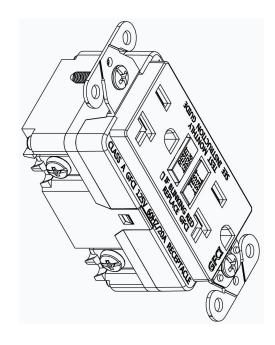
2017 Version Standard GFCI Receptacle, 15 A, 125V/60HZ, Meet UL943, UL498, Prevents line-load reversal miswire, Automatic end of life detection, Self-test, cETLus approved

Rate	Item No	Color
15A - 125VAC NEMA 5-20R	62173	White
15A - 125VAC NEMA 5-20R	62174	Ivory

2. Outline view









SPECIFICATION SHEET OF PRODUCTS

3.Features

- ◆ Complies with UL Standard 943(GFCI) and 498(reptacle)
- ◆ Eight back-wire holes-two for each Line and Load terminal
- Constructed with impact-resistant thermoplastic cover and body
- ◆ Shallow 1-1/8 body provides extra wallbox room
- Trip at 5mA threshhold, meets or exceeds UL requirements for trip time
- ◆ Trip in 0.025 seconds for 240 mA fault
- Electro-mechanical circuit interrupter is double-pole and trip-free(GFCI protection cannot be overridden by holding reset button)
- Built-in transient suppression protects GFCI's internal circuitry from voltage transients
- Slimmer design
- ◆ Feed-through ready
- Silver-alloy contacts
- ◆ Temperature tolerance range: -35°C to 66°C
- ◆ Test instructions and 16-year monthly test record hang-tag provided to allow conformance with UL-recommended monthly testing
- Dual-slot terminal and installation screws accept both Phillips and standard driver heads
- ◆ 100% fully-tested before shipping
- Supplied with wallplates
- Backed by a Limited Two-Year Warranty

4. Performance Specifications

Electrical	
Dielectric Voltage withstand :	Tested to 2000V(live components to ground).
Optimum Voltage Range :	102V to 132V AC 60HZ.
Current Rating :	20 Amps at receptacle, 20 Amps feed-though.
Mechanical	
Terminal Identification :	Terminals identified in accordance with UL 498(brass, silver-color & green).
Terminal accomodation :	#14 gage through #12 gage copper and copper-clad conductors.
Product Indentification :	Ratings are a permanent part of device housing. Each product contains a ETL label.
Enviromental	
Environnental	
Flammability :	Rated V2
Operating Temperature :	-35℃ to 66℃

SPECIFICATION SHEET OF PRODUCTS

5. Testing and Code Compliance

(1)	GFCl'S are cETLus Listed, File # 4008942. In addition to UL498,ANSI C73 and NEMA WD-1 requirements for duplex receptacles, these GFCl's meet requirements of UL 943 tests,which include(in part) Override Prevention, Leakage Current, Resistance to False Tripping, Operation under "Adverse" or High-Resistance Conditions,Load/No Load Variation,Operating Temperature,Resistance to Overload and Motor-Start Tripping,Low-Resistance Ground Fault Tripping Time,2,000Ampere Ground Fault,2,000-Ampere Short Circuit,3,000-Cycle Operational and 3000-Cycle Supervisory-Circuit Endurance. The Faith GFCl must withstand a 120 ampere surge
(2)	In addition to UL 943 Standard procedures, there are 12 exclusive tests to every GFCI receptacle,rather than to a sampling of devices. This is to help ensure flawless performance. These tests include: Short Circuit, Continuity, Leakage/Hot Strap, Trip Level between 4.0-6.0 mA. Indicator Light, Test Button, Line/Load-Phase/Neutral Reversal, Trip Time, Ground Neutral Fault, Noise-Surge Test.
(3)	Each GFCI carries an individual Inspection label indicating serial number, plant location, date of inspection and date of manufacture.
Warnin	g: These devices are not to be used directly or indirectly with life-support apparatus

Warning: These devices are not to be used, directly or indirectly, with life-support apparatus or associated circuitry.