

ENDURANCE SERIES

Endurance Bed 2.0

OVERVIEW

The Endurance Bed 2.0 is a versatile, heavy duty sleep surface and is ideal for continuous, intensive use in correctional or institutional environments. Optional molded in side slots for property box storage and increased structural span strength. Angled lowered side rail for easier entry and exit. Molded in end shelving for open storage of personal items. **Manufactured to ISO Quality Standards in the USA.**

Designed for use with 36" x 80" mattress.

FABRICATION/MATERIAL

Durable, one piece, rotationally molded design for increased strength. Constructed of high impact polyethylene. No steel or wood components. Flame Retardant (as shown passes Cal 133). Test reports available upon request.

COLOR Black, Blue Gray, Brown, Green, Slate Blue, custom colors available upon request.

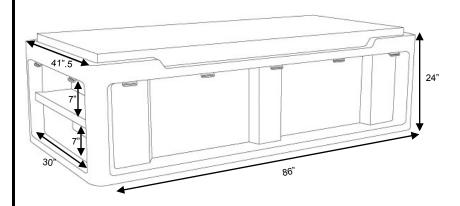
WEIGHT 145 lbs.

OPTIONS N/A

ASSEMBLY Bolt to the floor via concealed pilot holes with hardware of your choice.

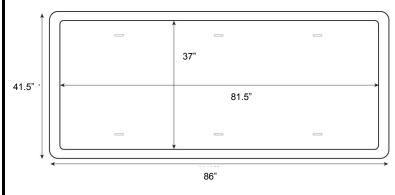
WARRANTY 10 Year Warranty.

MAINTENANCE Easy to clean and maintain with damp cloth. Resistant to stains.

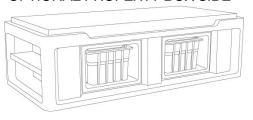


Item #	Color
7801BK	Black FR
7801SB	Slate Blue FR
7801GN	Green FR
7801BN	Brown FR
7801G	Blue Gray FR

TOP



OPTIONAL PROPERTY BOX SIDE







ENDURANCE SERIES

Endurance Bed 2.0

