

Complete system for welding prep, finishing and installation

Metabo solutions offer the highest productivity, quality and safety for all your metalworking needs.





Your power tool partner at every phase.

Metabo has been a reliable industry partner to the trades for more than 90 years. They offer power tool solutions for professionals to help you master the challenges faced in metal processing from deburring and rounding, weld seam prep, beveling, grinding to cutting and finishing.

Metabo is known for setting high standards, producing tools that exceed today's safety requirements, quality expectations and productivity output.

Discover what Metabo can do for you!

For all your finishing needs before

Weld seam prepand beveling



Proper preparation of metal before welding is critical for the achievement of good welds. Getting it right the first time saves costly rework and frustration. Only Metabo offers the range of tools to meet the needs of every shop. Metabo offers beveling tools and cutters for every application, assuring the lowest total cost and highest quality of weld preparation.

Grinding and cutting



Metabo angle grinders and abrasives are the tools of choice for highest productivity and safety. Grinding in difficult to reach areas presents safety challenges that only power tools like Metabo's flat head angle grinders can overcome. Also, safety features like Metabo's well known S-automatic safety slip clutch and mechanical brake help to keep operators safe on the job.



and after welding

Chamfering, rounding and finishing



Edges may require a chamfer or radius to finish the job. Metabo's range of beveling tools are the perfect solution, allowing the user to set a precise depth setting and complete the surface with a smooth finish. A complete line of finishing tools that can take metal from a basic state to a mirror finish in no time are also available. Metabo has corded and cordless tools such as; burnishers, which provide in-line finishing, fillet weld grinders to reach into tight corners, pipe/tube sanders to finish rounded surfaces, band files for finishing both external and internal surfaces, and polishers that provide the final shine.

Installation




With Metabo's full range of cordless German engineered tools, you can size, drill, tap, rivet, install, fasten and mount work wherever you are working, even in remote areas. Safety is enhanced with the elimination of extension cords or airlines. Metabo's industry-leading LiHD battery technology assures power and runtime to get the job done quickly and safely.

Boost performance with

For Highest Performance, Productivity and Safety:





"The Metabo System"

Pair Metabo Angle Grinders and Abrasives

HEAVY DUTY

SUPER DUTY

EXTREME DUTY

Fast and reliable results

Longer life, improved productivity

Unstoppable, unmatched productivity

Original

Plus

Ceramic

Original Slicer

Fast, cool cutting, burr free



Slicer Plus

Fast cutting, long life, most versatile



Ceramic M-Calibur

Extremely fast, longest life, toughest conditions. lowest total cost



Original Grinding

High removal rate



Plus-Z Grinding

removal rate, long life, cool grinding, most versatile



Ceramic M-Calibur

Extreme removal, longest life, lowest total cost



Original Flapper

Fast stock removal, one step blending and finishing



Flapper Plus

Aggressive stock removal, long life, most versatile, one step blending and finishing, cool grinding



Ceramic Flapper

High performance, cool grinding and finishing



metabo

WELD SEAM PREP AND BEVELING













49EX41





Power No-load speed 12,000 RPM Max. bel height at 45° 5/8"

7" Angle Grinder WEPB 24-180 MVT #606478420*



Power

No-load speed

Max wheel dia.











2,400 W / 15 A 8,500 RPM

9" Cordless Angle Grinder WPB 36-18 LTX BL 230 483U67

9" Cordless Angle Grinder

WPB 36 LTX BL 230



53YZ43









2×18V-9"

Capability 18V or 36V No-load speed 6,600 RPM Max wheel dia. 9"

*Items available through Grainger sourcing only

CHAMFERING AND ROUNDING



10,000-30,500 RPM **Paddle Switch Die Grinder** GE 710 Plus 36H113



Power

No-load speed







710 W / 6.4 A 10,000-30,500 RPM



18V Chamfering Radius Beveling Tool 5/32" Chamfering, Radius KFM 18 LTX 3 RF 49EX42 (2x 5.5 Ah) 49EX43 (BARE)









Capability 18V 7,000 RPM No-load speed Max. chamfer height at 45° 5/32"



25,000 RPM 18V DC Die Grinder with Non-locking Paddle Switch GPA 18 LTX 34TE38 (BARE)









18V DC AC/DC Capability No-load speed 25,000 RPM Collet chuck bore 1/4"



Beveling Tool KFM 9-3 RF 49EX38









Capability No-load speed 4,500-11,500 RPM Max. chamfer height at 5/32"



4 1/2" Angle Grinder with Non-locking **Paddle Switch**

WP 12-115 Quick 36XM09











1,250 W / 10.5A Power No-load speed 11,000 RPM 4 1/2" Max wheel dia.



4.5" 18V Brushless Non-locking Paddle **Switch Angle Grinder with Brake**

WPB 18 LTX BL 115 45KA91 (2x 5.5Ah)












18V Capability No-load speed 9,000 RPM Max wheel dia. 4 1/2"

Fast and Safe Beveling



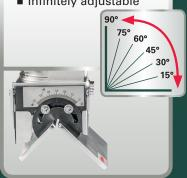


5X MORE EDGES PROCESSED IN THE SAME PERIOD OF TIME



INFINITELY **ADJUSTABLE GUIDE PLATES QUICKLY ADJUST, SAVING TIME AND MONEY**

- One cutter head for all bevel angles 0-90°
- No additional cutter heads required to achieve multiple angles
- Infinitely adjustable



GRINDING AND CUTTING



18V 6" Brushless Paddle Switch **Angle Grinder with Brake**

WPB 18 LTX BL 150 Quick 45KA95 (2x 8.0 Ah) 45KA94 (BARE)

Max wheel dia.







419J93

Power No-load speed 9,600 RPM Minimum clearance 39° / 2-5/8"

18V 4 1/2"-5" Flat Head Paddle **Switch Cordless Angle Grinder** WPF 18 LTX 125 **45KA97** (2x 8.0 Ah) **34TE48** (BARE)

Max wheel dia.



4 1/2"





Electronic 6" Angle Grinder with Non-locking Paddle Switch, Brake and Auto-balance

WEPBA 17-150 Quick DS 419J88



9,600 RPM

6"

7" Angle Grinder with Drop Secure

and Brake

419J85

WEPB 19-180 RT DS

1750 / 15.0 A Power No-load speed 8,200 RPM Max wheel dia. 7"

9" Electronic Angle Grinder with **Brake**

WEPB 24-230 MVT #606479420*



No-load speed 6,600 RPM Max wheel dia.


No-load speed

Max wheel dia.

The Solution for Tight Spaces



Specifically designed abrasive accessories allow the flat head grinder to work faster, saving time and money



Patented gear design: the Metabo flat head angle grinder vs. standard angle grinders

Patented Gear Drive

Allows for a very low profile head design that enables grinding in angles as small as 39°, and into narrow spaces as low as 2-5/8" high with integrated dust protection

UNMATCHED SAFETY



Typical problem...Grinder doesn't reach



Typical solution violates safety standards



THE SAFE SOLUTION!
Metabo Flat Head Grinders

70% FASTER THAN TRADITIONAL METHODS

Wire Brushes



Die Grinders



Pneumatic Scalers



FINISHING - STAINLESS STEEL AND ALUMINUM



#602259620*

Grinds/finishes stainless steel weld seams in tight and hard to reach places



For smooth processing of stainless steel, adjustable for cool finishing

S 18 LTX 115

#600154850* (BARE)



5" Angle Grinder WEV 15-125 Quick Inox 36XM18





Grinds in difficult to reach places



Electronic Variable Speed High Torque Angle Grinder WEVF 10-125 Quick INOX #613080420*









For fine grinding and high-gloss polishing of stainless steel and stone surfaces



Angle Polisher PE 15-30 #615300420*





KNSE 9-150 # 602265620*







Fastening



18V 1/2" Brushless Impact Wrench SSD 18 LTX 200 BL Kit: 2x 4.0 Ah LiHD 483U85

Capability	18V
12-Speed	0-1,000 / 0-1,850 / 0-2,500 RPM
Torque	664 / 1062 /1,328
Impacts/min.	3,300

Fastening



18V Brushless High Torque 1/2" Impact Wrench SSW 18 LTX 400 BL Kit: 2x 4.0 Ah LiHD 45KA86 Kit: 2x 5.5 Ah LiHD 45KA85 **BARE 34TE40**

Capability	18V
No-load speed	0-2,150 RPM
Torque	295
Impacts/min.	4.250

High Speed Drilling/Driving



18V 1/2" Brushless Drill/Driver BS 18 LTX-3 BL Q I Kit: 2x 5.5 Ah LiHD 53YZ49 **BARE 53YZ50**





Up to 3,800 RPM!

Capability	18V
3-Speed	0-600 / 0-2,050 / 0-3,800 RPM
Torque	1,300

Sizing/Fitting





,		
	Capability	18V
	No-load speed	0-2,150 RPM
	Saw blade stroke	1/2"

Tapping/Threading



2 in 1: Push pull tapping tool, 1/2" Brushless Drill / Driver GB 18 LTX BL Q I BARE **53YZ52**









Capability	18V
2-Speed	0-600 / 0-2,050 RPM
Torque	1,300
Settings	11

Cutting & Grinding



4 1/2" Brushless Paddle **Switch Angle Grinder with Brake** WPB 18 LTX BL 115

Kit: 2x 5.5 Ah LiHD 45KA90 **BARE 45KA91**









Capability 18V No-load speed 9,000 RPM Max wheel dia. 4 1/2"

Anchoring

1" SDS-Plus Combination Hammer with Dust Extraction

KHA 18 LTX BL 24 + ISA 18 LTX Kit: 2x 5.5 Ah LiHD 483U69 BARE **483U70**





Capability

No-load speed

Impacts/min.







4,500



Riveting

NP 18 LTX BL 5.0 Rivet Gun **BARE 483U83**







Safety Training



Mobile Safety Training / Jobsite Event Vehicle:

Showcasing Metabo's range of products at open houses, special events, local and regional trade shows, job-sites and training centers.





JOIN THE CONVERSATION ON FACEBOOK!

For more information, contact your Grainger Representative or visit Grainger.com

